FIRE CABINET




1" SEMI - RIGID HOSE REEL, AXIAL WATER SUPPLY


INSET GLASS, DOUBLE DOOR, DOUBLE REEL

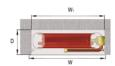


> SE1-2214.1

- All parts are painted with electrostatic powder paint at 200°C, optionally in the colours RAL 9010 white, RAL 3003 red or RAL1013 champagne. Other colours are available to meet specific needs.
- This fire cabinet models are in compliance with EN 671-1.
- Fire cabinets and their doors can be optionally produced from stainless steel and with decorative cutouts to suit various architectural requirements.
- All models can be manufactured with front and rear doors.







CODE	MOUNTING STYLE	MODULAR DOOR TYPE	HOSE DIAMETER & LENGTH	TUBE CAPACITY	LIGHTING	W mm	H mm	D mm	W₁ mm	H, mm
SE1-2214.1	Recessed	Inset Glass, Double Door	1" - 20 m	-	Optional	700	1600	200	660	1560
SE1-2214.2	Recessed	Inset Glass, Double Door	1" - 25 m	-	Optional	700	1600	200	660	1560
SE1-2214.3	Recessed	Inset Glass, Double Door	1" - 30 m	-	Optional	700	1600	200	660	1560
SE1-2224.1	Surface	Inset Glass, Double Door	1" - 20 m	-	Optional	700	1600	200	700	1600
SE1-2224.2	Surface	Inset Glass, Double Door	1" - 25 m	-	Optional	700	1600	200	700	1600
SE1-2224.3	Surface	Inset Glass, Double Door	1" - 30 m	-	Optional	700	1600	200	700	1600

► CABINET HOUSING

- Produced from 1.2 mm mild steel (DKP).
- Flaps at every corner for fire valve installation
- Hose reel can be left or right mounted .
- . Surface mount or recessed mount types obtainable.

HOSE REEL

- Axial water supply. Water inlet made of rust-resistant material
- Solid 6 mm crank allows hose reel to be opened at • an angle of 270°.
- Includes 2" fire valve and 2" x1" reducing valve. .
- Nozzle with 1" jet / spray / lock setting. .
- 1" round, semi rigid hose. •
- . Inside hardened connection hose connects hose reel with valve
- All connections are made with press fitting instead of clamp fitting All hose reels have been tested.
- .

CABINET DOOR

- · Inset double glass door with radial frame, chrome plated handle
- 4 mm thick tempered smoke glass
- Screen printed warning signs are fired at 700°C •
- . After the housing has been mounted on the wall, the doors can be simply attached to the housing with 4 screws.
- 180 degree opening door with continuous hinges, optionally stainless hinges or invisible hinges obtainable.

We reserve the right to make changes in design and size. | Our products are patented by the Turkish Patent Office